BIONIQ ROUND SEMI ADJUSTABLE TRIMLESS

A35528-

base number	Finishes (Diamond)	Ceiling Thickness	Reflector Options	Lens Options	_
	(Diamonu)	THICKIE35	options	options	

1. To build a product code in our configurator select the specify button on the base model # product page

2. To build a manual product code on this datasheet choose from the options listed below in blue font and add the suffix to the base model #

GENERAL

Subseries: Bioniq Round Semi Adjustable Brand: Prolicht Division: Architectural Mounting Location: Ceiling Subcategory: Downlight PHYSICAL Shape: Round Diameter (nm): 107 Diameter (in): 4 ⁷ / ₁₆ Height (nm): 130 Height (in): 5 ¹ / ₆ Ceiling Thickness (nm): 10 / 12.5 / 15 / 25 Ceiling Thickness (in): 3/8 or 1/2 or 9/16 or 1 Min. Recessing Depth (mn): 150 Min. Recessing Depth (in): 5 ⁷ / ₈ Light Distribution: Downlight Weight (kg): 0.646 Weight (kg): 0.546 Dia	Series: Bioniq
Division: Architectural Mounting Type: Trimless Mounting Location: Ceiling Subcategory: Downlight PHYSICAL Shape: Round Diameter (im): 107 Diameter (im): 130 Height (im): 5½ Ceiling Thickness (im): 10 / 12.5 / 15 / 25 Ceiling Thickness (im): 10 / 12.5 / 15 / 25 Ceiling Thickness (im): 10 / 12.5 / 15 / 25 Ceiling Thickness (im): 10 / 12.5 / 15 / 25 Ceiling Thickness (im): 10 / 12.5 / 15 / 25 Ceiling Thickness (im): 10 / 12.5 / 15 / 25 Ceiling Thickness (im): 3/8 or 1/2 or 9/16 or 1 Min. Recessing Depth (im): 150 Min. Recessing Depth (im): 5 ½ Light Distribution: Downlight Weight (lbs): 1.42 Fixture Finish: SSR / BKV / CWI / CRY / HAB / LAG / UFT / ITA / RUA / RUR / MIC / FTG / MYG / TWT / LOD / PUS / FRO / FUP / KIA / POP / BLS / SPG / MEY / GOH / GUM / CHC / COM / ABZ / JAG / OBR / MOS / ROR Fixture Material: Aluminum Die Cast Cut-out Measurements: Ø 111mm / 4 3/8" Upon Request: Unique Ceiling Thickness ELECTRICAL Lamp Type: LED (Zhaga Standard) Input Wattage (W): 15 Total Output Wattage (W): 14.7 Dimming: Dali Dimming	Subseries: Bioniq Round Semi Adjustable
Mounting Type: Trimless Mounting Location: Ceiling Subcategory: Downlight PHYSICAL Shape: Round Diameter (imi): 107 Diameter (imi): 130 Height (imi): 5½ Ceiling Thickness (imi): 10/12.5/15/25 Ceiling Thickness (imi): 10/12.5/15/25 Ceiling Thickness (imi): 3/8 or 1/2 or 9/16 or 1 Min. Recessing Depth (imi): 550 Min. Recessing Depth (imi): 5½ Light Distribution: Downlight Weight (lbs): 1.42 Fixture Finish: SSR / BKV / CWI / CRY / HAB / LAG / UFT / ITA / RUA / RUR / MIC / FTG / MYG / TWT / LOD / PUS / FRO / FUP / KIA / POP / BLS / SPG / MEY / GOH / GUM / CHC / COM / ABZ / JAG / OBR / MOS / ROR Fixture Material: Aluminum Die Cast Cut-out Measurements: Ø 111mm / 4 3/8" Upon Request: Unique Ceiling Thickness ELECTRICAL Lamp Type: LED (Zhaga Standard) Input Wattage (W): 15 Total Output Wattage (W): 15 Total Output Wattage (W): 14.7 Dimming: Dali Dimming Driver Included: No Driver Class: Class 2 Housing: See components Input Voltage (V): 120 Constant Current (MA): 350	Brand: Prolicht
Mounting Location: CeilingSubcategory: DownlightPHYSICALShape: RoundDiameter (im): $4 \frac{3}{46}$ Height (im): 130Height (im): 5 $\frac{1}{8}$ Ceiling Thickness (im): $10/12.5/15/25$ Ceiling Thickness (im): $3/8$ or $1/2$ or $9/16$ or 1Min. Recessing Depth (im): $5 \frac{7}{4}$ Light Distribution: DownlightWeight (kg): 0.646Weight (kg): 0.646Weight (lbs): 1.42Fixture Finish: SSR / BKV / CWI / CRY / HAB / LAG / UFT / ITA / RUA / RUR /MIC / FTG / MYG / TWT / LOD / PUS / FRO / FUP / KIA / POP / BLS / SPG /MEY / GOH / GUM / CHC / COM / ABZ / JAG / OBR / MOS / RORFixture Material: Aluminum Die CastCut-out Measurements: 🛛 111mm / 4 3/8"Upon Request: Unique Ceiling Thickness ELECTRICAL Lamp Type: LED (Zhaga Standard)Input Wattage (W): 14.7Dimming: Dail DimmingDriver Included: NoDriver Location: Recessed HousingDriver Type: Constant Current - 120VacDriver Class: Class 2Housing: See componentsInput Voltage (V): 120Constant Current (MA): 350LED	Division: Architectural
Subcategory: Downlight PHYSICAL Shape: Round Diameter (mm): 107 Diameter (in): 4 ³ / ₁₆ Height (mm): 130 Height (in): 5 ¹ / ₈ Ceiling Thickness (mm): 10 / 12.5 / 15 / 25 Ceiling Thickness (in): 3/8 or 1/2 or 9/16 or 1 Min. Recessing Depth (mm): 150 Min. Recessing Depth (in): 5 ⁷ / ₈ Light Distribution: Downlight Weight (kg): 0.646 Weight (kg): 0.646 Weight (lbs): 1.42 Fixture Finish: SSR / BKV / CWI / CRY / HAB / LAG / UFT / ITA / RUA / RUR / MIC / FTG / MYG / TWT / LOD / PUS / FRO / FUP / KIA / POP / BLS / SPG / MEY / GOH / GUM / CHC / COM / ABZ / JAG / OBR / MOS / ROR Fixture Material: Aluminum Die Cast Cut-out Measurements: ⊠ 111mm / 4 3/8" Upon Request: Unique Ceiling Thickness ELECTRICAL Lamp Type: LED (Zhaga Standard) Input Wattage (W): 15 Total Output Wattage (W): 14.7 Dimming: Dali Dimming Driver Included: No Driver Location: Recessed Housing Driver Type: Constant Current - 120Vac Driver Class: Class 2 Housing: See components Input Voltage (V): 120 Constant Current (MA): 350 LED	Mounting Type: Trimless
PHYSICAL Shape: Round Diameter (im): 107 Diameter (in): 4 $\frac{3}{4_{56}}$ Height (mm): 130 Height (in): 5 $\frac{1}{4_{6}}$ Ceiling Thickness (mm): 10 / 12.5 / 15 / 25 Ceiling Thickness (in): 3/8 or 1/2 or 9/16 or 1 Min. Recessing Depth (in): 5 $\frac{7}{4_{6}}$ Light Distribution: Downlight Weight (kg): 0.646 Weight (kg): 0.646 Weight (kg): 0.646 Weight (lbs): 1.42 Fixture Finish: SSR / BKV / CWI / CRY / HAB / LAG / UFT / ITA / RUA / RUR / MIC / FTG / MYG / TWT / LOD / PUS / FRO / FUP / KIA / POP / BLS / SPG / MEY / GOH / GUM / CHC / COM / ABZ / JAG / OBR / MOS / ROR Fixture Material: Aluminum Die Cast Cut-out Measurements: 🛛 111mm / 4 3/8" Upon Request: Unique Ceiling Thickness ELECTRICAL Lamp Type: LED (Zhaga Standard) Input Wattage (W): 15 Total Output Wattage (W): 14.7 Dimming: Dali Dimming Driver Included: No Driver Class: Class 2 Housing: See components Input Voltage (V): 120 Constant Current (MA): 350 LED	Mounting Location: Ceiling
Shape: RoundDiameter (mm): 107Diameter (in): 4 $\frac{3}{16}$ Height (mm): 130Height (in): 5 $\frac{1}{9}$ Ceiling Thickness (mm): 10 / 12.5 / 15 / 25Ceiling Thickness (mm): 10 / 12.5 / 15 / 25Ceiling Thickness (in): 3/8 or 1/2 or 9/16 or 1Min. Recessing Depth (mm): 150Min. Recessing Depth (in): 5 $\frac{7}{6}$ Light Distribution: DownlightWeight (kg): 0.646Weight (kg): 0.646Weight (kg): 0.646Weight (kg): 0.647MEY / GOH / GUM / CHC / COM / ABZ / JAG / OBR / MOS / RORFixture Finish: SSR / BKV / CWI / CRY / HAB / LAG / UFT / ITA / RUA / RUR / MIC / FTG / MYG / TWT / LOD / PUS / FRO / FUP / KIA / POP / BLS / SPG / MEY / GOH / GUM / CHC / COM / ABZ / JAG / OBR / MOS / RORFixture Material: Aluminum Die CastCut-out Measurements: 🛛 111mm / 4 3/8"Upon Request: Unique Ceiling Thickness ELECTRICAL Lamp Type: LED (Zhaga Standard)Input Wattage (W): 15Total Output Wattage (W): 14.7Dimming: Dali DimmingDriver Included: NoDriver Location: Recessed HousingDriver Class: Class 2Housing: See componentsInput Voltage (V): 120Constant Current (MA): 350LED	Subcategory: Downlight
Diameter (mm): 107 Diameter (in): $4 \frac{3}{4_{16}}$ Height (mm): 130 Height (in): $5 \frac{1}{8}$ Ceiling Thickness (mm): 10 / 12.5 / 15 / 25 Ceiling Thickness (in): 3/8 or 1/2 or 9/16 or 1 Min. Recessing Depth (mm): 150 Min. Recessing Depth (in): $5 \frac{7}{8}$ Light Distribution: Downlight Weight (kg): 0.646 Weight (kg): 0.646 Weight (kg): 1.42 Fixture Finish: SSR / BKV / CWI / CRY / HAB / LAG / UFT / ITA / RUA / RUR / MIC / FTG / MYG / TWT / LOD / PUS / FRO / FUP / KIA / POP / BLS / SPG / MEY / GOH / GUM / CHC / COM / ABZ / JAG / OBR / MOS / ROR Fixture Material: Aluminum Die Cast Cut-out Measurements: 🛚 111mm / 4 3/8" Upon Request: Unique Ceiling Thickness ELECTRICAL Lamp Type: LED (Zhaga Standard) Input Wattage (W): 15 Total Output Wattage (W): 14.7 Dimming: Dali Dimming Driver Included: NO Driver Location: Recessed Housing Driver Type: Constant Current - 120Vac Driver Class: Class 2 Housing: See components Input Voltage (V): 120 Constant Current (MA): 350 LED	PHYSICAL
Diameter (in): $4\frac{3}{4_{16}}$ Height (mm): 130 Height (in): $5\frac{1}{8}$ Ceiling Thickness (mm): 10 / 12.5 / 15 / 25 Ceiling Thickness (in): 3/8 or 1/2 or 9/16 or 1 Min. Recessing Depth (mn): 150 Min. Recessing Depth (in): $5\frac{7}{8}$ Light Distribution: Downlight Weight (kg): 0.646 Weight (kg): 0.646 Weight (kg): 1.42 Fixture Finish: SSR / BKV / CWI / CRY / HAB / LAG / UFT / ITA / RUA / RUR / MIC / FTG / MYG / TWT / LOD / PUS / FRO / FUP / KIA / POP / BLS / SPG / MEY / GOH / GUM / CHC / COM / ABZ / JAG / OBR / MOS / ROR Fixture Material: Aluminum Die Cast Cut-out Measurements: 🛛 111mm / 4 3/8" Upon Request: Unique Ceiling Thickness ELECTRICAL Lamp Type: LED (Zhaga Standard) Input Wattage (W): 15 Total Output Wattage (W): 14.7 Dimming: Dali Dimming Driver Included: NO Driver Location: Recessed Housing Driver Type: Constant Current - 120Vac Driver Class: Class 2 Housing: See components Input Voltage (V): 120 Constant Current (MA): 350 LED	Shape: Round
Height (mm): 130Height (in): $5\frac{1}{6}$ Ceiling Thickness (mm): $10/12.5/15/25$ Ceiling Thickness (in): $3/8$ or $1/2$ or $9/16$ or 1Min. Recessing Depth (mm): 150 Min. Recessing Depth (in): $5\frac{7}{6}$ Light Distribution: DownlightWeight (kg): 0.646 Weight (kg): 1.42 Fixture Finish: SSR / BKV / CWI / CRY / HAB / LAG / UFT / ITA / RUA / RUR /MIC / FTG / MYG / TWT / LOD / PUS / FRO / FUP / KIA / POP / BLS / SPG /MEY / GOH / GUM / CHC / COM / ABZ / JAG / OBR / MOS / RORFixture Material: Aluminum Die CastCut-out Measurements: 🕲 111mm / $43/8^{"}$ Upon Request: Unique Ceiling Thickness ELECTRICAL Lamp Type: LED (Zhaga Standard)Input Wattage (W): 15Total Output Wattage (W): 14.7Dimming: Dali DimmingDriver Included: NoDriver Type: Constant Current - 120VacDriver Type: Constant Current - 120VacDriver Class: Class 2Housing: See componentsInput Voltage (V): 120Constant Current (MA): 350LED	Diameter (mm): 107
Height (in): 5 $\frac{1}{6}$ Ceiling Thickness (mm): 10 / 12.5 / 15 / 25Ceiling Thickness (in): 3/8 or 1/2 or 9/16 or 1Min. Recessing Depth (mm): 150Min. Recessing Depth (in): 5 $\frac{1}{6}$ Light Distribution: DownlightWeight (kg): 0.646Weight (kg): 1.42Fixture Finish: SSR / BKV / CWI / CRY / HAB / LAG / UFT / ITA / RUA / RUR /MIC / FTG / MYG / TWT / LOD / PUS / FRO / FUP / KIA / POP / BLS / SPG /MEY / GOH / GUM / CHC / COM / ABZ / JAG / OBR / MOS / RORFixture Material: Aluminum Die CastCut-out Measurements: 🛛 111mm / 4 3/8"Upon Request: Unique Ceiling ThicknessELECTRICALLamp Type: LED (Zhaga Standard)Input Wattage (W): 15Total Output Wattage (W): 14.7Dimming: Dali DimmingDriver Included: NoDriver Cass: Class 2Housing: See componentsInput Voltage (V): 120Constant Current (MA): 350LED	Diameter (in): $4\frac{3}{16}$
Ceiling Thickness (mm): 10 / 12.5 / 15 / 25 Ceiling Thickness (in): 3/8 or 1/2 or 9/16 or 1 Min. Recessing Depth (mm): 150 Min. Recessing Depth (in): 5 % Light Distribution: Downlight Weight (kg): 0.646 Weight (kg): 1.42 Fixture Finish: SSR / BKV / CWI / CRY / HAB / LAG / UFT / ITA / RUA / RUR / MIC / FTG / MYG / TWT / LOD / PUS / FRO / FUP / KIA / POP / BLS / SPG / MEY / GOH / GUM / CHC / COM / ABZ / JAG / OBR / MOS / ROR Fixture Material: Aluminum Die Cast Cut-out Measurements: ⊠ 111mm / 4 3/8" Upon Request: Unique Ceiling Thickness ELECTRICAL Lamp Type: LED (Zhaga Standard) Input Wattage (W): 15 Total Output Wattage (W): 14.7 Dimming: Dali Dimming Driver Included: No Driver Cation: Recessed Housing Driver Class: Class 2 Housing: See components Input Voltage (V): 120 Constant Current (MA): 350	Height (mm): 130
Ceiling Thickness (in): 3/8 or 1/2 or 9/16 or 1 Min. Recessing Depth (mm): 150 Min. Recessing Depth (in): 5 % Light Distribution: Downlight Weight (kg): 0.646 Weight (lbs): 1.42 Fixture Finish: SSR / BKV / CWI / CRY / HAB / LAG / UFT / ITA / RUA / RUR / MIC / FTG / MYG / TWT / LOD / PUS / FRO / FUP / KIA / POP / BLS / SPG / MEY / GOH / GUM / CHC / COM / ABZ / JAG / OBR / MOS / ROR Fixture Material: Aluminum Die Cast Cut-out Measurements: ⊠ 111mm / 4 3/8" Upon Request: Unique Ceiling Thickness ELECTRICAL Lamp Type: LED (Zhaga Standard) Input Wattage (W): 15 Total Output Wattage (W): 14.7 Dimming: Dali Dimming Driver Included: No Driver Cation: Recessed Housing Driver Class: Class 2 Housing: See components Input Voltage (V): 120 Constant Current (MA): 350	Height (in): $5\frac{1}{8}$
Min. Recessing Depth (mm): 150 Min. Recessing Depth (in): 5 % Light Distribution: Downlight Weight (kg): 0.646 Weight (kg): 1.42 Fixture Finish: SSR / BKV / CWI / CRY / HAB / LAG / UFT / ITA / RUA / RUR / MIC / FTG / MYG / TWT / LOD / PUS / FRO / FUP / KIA / POP / BLS / SPG / MEY / GOH / GUM / CHC / COM / ABZ / JAG / OBR / MOS / ROR Fixture Material: Aluminum Die Cast Cut-out Measurements: ⊠ 111mm / 4 3/8" Upon Request: Unique Ceiling Thickness ELECTRICAL Lamp Type: LED (Zhaga Standard) Input Wattage (W): 15 Total Output Wattage (W): 14.7 Dimming: Dali Dimming Driver Included: No Driver Cation: Recessed Housing Driver Class: Class 2 Housing: See components Input Voltage (V): 120 Constant Current (MA): 350 LED	Ceiling Thickness (mm): 10 / 12.5 / 15 / 25
Min. Recessing Depth (in): 5 % Light Distribution: Downlight Weight (kg): 0.646 Weight (lbs): 1.42 Fixture Finish: SSR / BKV / CWI / CRY / HAB / LAG / UFT / ITA / RUA / RUR / MIC / FTG / MYG / TWT / LOD / PUS / FRO / FUP / KIA / POP / BLS / SPG / MEY / GOH / GUM / CHC / COM / ABZ / JAG / OBR / MOS / ROR Fixture Material: Aluminum Die Cast Cut-out Measurements: ⊠ 111mm / 4 3/8" Upon Request: Unique Ceiling Thickness ELECTRICAL Lamp Type: LED (Zhaga Standard) Input Wattage (W): 15 Total Output Wattage (W): 14.7 Dimming: Dali Dimming Driver Included: No Driver Caston: Recessed Housing Driver Class: Class 2 Housing: See components Input Voltage (V): 120 Constant Current (MA): 350	Ceiling Thickness (in): 3/8 or 1/2 or 9/16 or 1
Light Distribution: Downlight Weight (kg): 0.646 Weight (lbs): 1.42 Fixture Finish: SSR / BKV / CWI / CRY / HAB / LAG / UFT / ITA / RUA / RUR / MIC / FTG / MYG / TWT / LOD / PUS / FRO / FUP / KIA / POP / BLS / SPG / MEY / GOH / GUM / CHC / COM / ABZ / JAG / OBR / MOS / ROR Fixture Material: Aluminum Die Cast Cut-out Measurements: ⊠ 111mm / 4 3/8" Upon Request: Unique Ceiling Thickness ELECTRICAL Lamp Type: LED (Zhaga Standard) Input Wattage (W): 15 Total Output Wattage (W): 14.7 Dimming: Dali Dimming Driver Included: No Driver Location: Recessed Housing Driver Type: Constant Current - 120Vac Driver Class: Class 2 Housing: See components Input Voltage (V): 120 Constant Current (MA): 350 LED	Min. Recessing Depth (mm): 150
Weight (kg): 0.646 Weight (lbs): 1.42 Fixture Finish: SSR / BKV / CWI / CRY / HAB / LAG / UFT / ITA / RUA / RUR / MIC / FTG / MYG / TWT / LOD / PUS / FRO / FUP / KIA / POP / BLS / SPG / MEY / GOH / GUM / CHC / COM / ABZ / JAG / OBR / MOS / ROR Fixture Material: Aluminum Die Cast Cut-out Measurements: ⊠ 111mm / 4 3/8" Upon Request: Unique Ceiling Thickness ELECTRICAL Lamp Type: LED (Zhaga Standard) Input Wattage (W): 15 Total Output Wattage (W): 14.7 Dimming: Dali Dimming Driver Included: No Driver Location: Recessed Housing Driver Class: Class 2 Housing: See components Input Voltage (V): 120 Constant Current (MA): 350 LED	Min. Recessing Depth (in): 5 $\frac{7}{8}$
Weight (lbs): 1.42 Fixture Finish: SSR / BKV / CWI / CRY / HAB / LAG / UFT / ITA / RUA / RUR / MIC / FTG / MYG / TWT / LOD / PUS / FRO / FUP / KIA / POP / BLS / SPG / MEY / GOH / GUM / CHC / COM / ABZ / JAG / OBR / MOS / ROR Fixture Material: Aluminum Die Cast Cut-out Measurements: ⊠ 111mm / 4 3/8" Upon Request: Unique Ceiling Thickness ELECTRICAL Lamp Type: LED (Zhaga Standard) Input Wattage (W): 15 Total Output Wattage (W): 14.7 Dimming: Dali Dimming Driver Included: No Driver Location: Recessed Housing Driver Class: Class 2 Housing: See components Input Voltage (V): 120 Constant Current (MA): 350 LED	Light Distribution: Downlight
Fixture Finish: SSR / BKV / CWI / CRY / HAB / LAG / UFT / ITA / RUA / RUR / MIC / FTG / MYG / TWT / LOD / PUS / FRO / FUP / KIA / POP / BLS / SPG / MEY / GOH / GUM / CHC / COM / ABZ / JAG / OBR / MOS / ROR Fixture Material: Aluminum Die Cast Cut-out Measurements: 🛙 111mm / 4 3/8" Upon Request: Unique Ceiling Thickness ELECTRICAL Lamp Type: LED (Zhaga Standard) Input Wattage (W): 15 Total Output Wattage (W): 14.7 Dimming: Dali Dimming Driver Included: No Driver Location: Recessed Housing Driver Class: Class 2 Housing: See components Input Voltage (V): 120 Constant Current (MA): 350 LED	Weight (kg): 0.646
MIC / FTG / MYG / TWT / LOD / PUS / FRO / FUP / KIA / POP / BLS / SPG / MEY / GOH / GUM / CHC / COM / ABZ / JAG / OBR / MOS / ROR Fixture Material: Aluminum Die Cast Cut-out Measurements: ⊠ 111mm / 4 3/8" Upon Request: Unique Ceiling Thickness ELECTRICAL Lamp Type: LED (Zhaga Standard) Input Wattage (W): 15 Total Output Wattage (W): 14.7 Dimming: Dali Dimming Driver Included: No Driver Location: Recessed Housing Driver Class: Class 2 Housing: See components Input Voltage (V): 120 Constant Current (MA): 350	Weight (lbs): 1.42
MEY/GOH/GUM/CHC/COM/ABZ/JAG/OBR/MOS/ROR Fixture Material: Aluminum Die Cast Cut-out Measurements: ⊠ 111mm/4 3/8" Upon Request: Unique Ceiling Thickness ELECTRICAL Lamp Type: LED (Zhaga Standard) Input Wattage (W): 15 Total Output Wattage (W): 14.7 Dimming: Dali Dimming Driver Included: No Driver Class: Recessed Housing Driver Type: Constant Current - 120Vac Driver Class: Class 2 Housing: See components Input Voltage (V): 120 Constant Current (MA): 350	
Fixture Material: Aluminum Die Cast Cut-out Measurements: ⊠ 111mm / 4 3/8" Upon Request: Unique Ceiling Thickness ELECTRICAL Lamp Type: LED (Zhaga Standard) Input Wattage (W): 15 Total Output Wattage (W): 14.7 Dimming: Dali Dimming Driver Included: NO Driver Location: Recessed Housing Driver Type: Constant Current - 120Vac Driver Class: Class 2 Housing: See components Input Voltage (V): 120 Constant Current (MA): 350 LED	
Cut-out Measurements: ⊠ 111mm / 4 3/8" Upon Request: Unique Ceiling Thickness ELECTRICAL Lamp Type: LED (Zhaga Standard) Input Wattage (W): 15 Total Output Wattage (W): 14.7 Dimming: Dali Dimming Driver Included: No Driver Location: Recessed Housing Driver Type: Constant Current - 120Vac Driver Class: Class 2 Housing: See components Input Voltage (V): 120 Constant Current (MA): 350 LED	
Upon Request: Unique Ceiling ThicknessELECTRICALLamp Type: LED (Zhaga Standard)Input Wattage (W): 15Total Output Wattage (W): 14.7Dimming: Dali DimmingDriver Included: NoDriver Location: Recessed HousingDriver Type: Constant Current - 120VacDriver Class: Class 2Housing: See componentsInput Voltage (V): 120Constant Current (MA): 350LED	
ELECTRICAL Lamp Type: LED (Zhaga Standard) Input Wattage (W): 15 Total Output Wattage (W): 14.7 Dimming: Dali Dimming Driver Included: NO Driver Location: Recessed Housing Driver Type: Constant Current - 120Vac Driver Class: Class 2 Housing: See components Input Voltage (V): 120 Constant Current (MA): 350 LED	· · · · ·
Lamp Type: LED (Zhaga Standard) Input Wattage (W): 15 Total Output Wattage (W): 14.7 Dimming: Dali Dimming Driver Included: No Driver Location: Recessed Housing Driver Type: Constant Current - 120Vac Driver Class: Class 2 Housing: See components Input Voltage (V): 120 Constant Current (MA): 350 LED	<u> </u>
Input Wattage (W): 15 Total Output Wattage (W): 14.7 Dimming: Dali Dimming Driver Included: No Driver Location: Recessed Housing Driver Type: Constant Current - 120Vac Driver Class: Class 2 Housing: See components Input Voltage (V): 120 Constant Current (MA): 350 LED	
Total Output Wattage (W): 14.7 Dimming: Dali Dimming Driver Included: No Driver Location: Recessed Housing Driver Type: Constant Current - 120Vac Driver Class: Class 2 Housing: See components Input Voltage (V): 120 Constant Current (MA): 350	
Dimming: Dali Dimming Driver Included: No Driver Location: Recessed Housing Driver Type: Constant Current - 120Vac Driver Class: Class 2 Housing: See components Input Voltage (V): 120 Constant Current (MA): 350 LED	
Driver Included: No Driver Location: Recessed Housing Driver Type: Constant Current - 120Vac Driver Class: Class 2 Housing: See components Input Voltage (V): 120 Constant Current (MA): 350 LED	
Driver Location: Recessed Housing Driver Type: Constant Current - 120Vac Driver Class: Class 2 Housing: See components Input Voltage (V): 120 Constant Current (MA): 350 LED	
Driver Type: Constant Current - 120Vac Driver Class: Class 2 Housing: See components Input Voltage (V): 120 Constant Current (MA): 350 LED	
Driver Class: Class 2 Housing: See components Input Voltage (V): 120 Constant Current (MA): 350 LED	Ŭ
Housing: See components Input Voltage (V): 120 Constant Current (MA): 350 LED	
Input Voltage (V): 120 Constant Current (MA): 350 LED	
Constant Current (MA): 350	
LED	· · · · · · · · · · · · · · · · · · ·
Number of LEDc: 1	
LED	Input Voltage (V): 120

Number of LEDs: 1

Color Temperature (°K): Warm Dim	
Max. Delivered Lumen (lm): 766	
Nominal Lumen (lm): 1140	
CRI: >90 CRI	
Lamp Life (hrs): 50000	
Upon Request: RGB-W Tunable White Special Color Tempo Special LED	erature

OPTICAL

Reflector°: 18 / 42 / 60 Opticº: Lens Pack - No Lens / Linear Spread Lens / Honeycomb / Spread Lens

Upon Request: Special Beam Angles

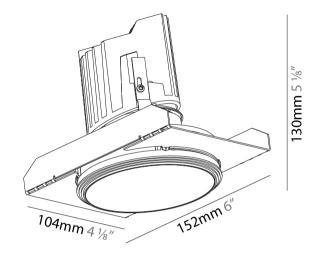
RATINGS AND CERTIFICATIONS

Certified By: Certified for North American Standards Zaneen Group Inc. © 2024, T 1800-388-3382, F 416-247-9319, www.zaneen.com IP rating: IP20 Available for International specifications by adding 'INT' at the end of the existing Model #. For assistance on 'custom' specifications, contact zteam@zaneen.com.

In a constant effort to supply the best product, we reserve the right to change specifications or materials without notice. The most recent specification sheets are found at zaneen.com

PROJECT	
ТҮРЕ	
SPECIFIER	
QUANTITY	
DATE	





Ø 107mm 4 ³/16"

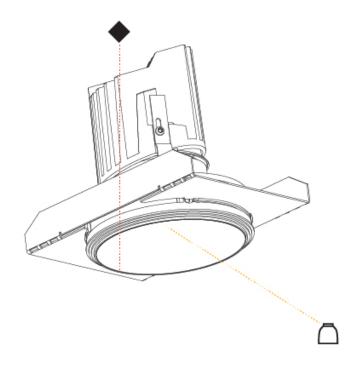


Page 1/14

BIONIQ ROUND SEMI ADJUSTABLE TRIMLESS

A35528-

FROJECT
ТҮРЕ
SPECIFIER
QUANTITY
DATE



Zaneen Group Inc. © 2024, T 1800-388-3382, F 416-247-9319, www.zaneen.com

BIONIQ SQUARE DEEP TRIMLESS

A35532-

base number	Finishes (Diamond)	Finishes (Triangle)	Ceiling Thickness	Reflector Options	-

1. To build a product code in our configurator select the specify button on the base model # product page

2. To build a manual product code on this datasheet choose from the options listed below in blue font and add the suffix to the base model #

GENERAL

Carles Diania
Series: Bioniq
Subseries: Bioniq Square Deep
Brand: Prolicht
Division: Architectural
Mounting Type: Trimless
Mounting Location: Ceiling
Subcategory: Downlight
PHYSICAL
Diameter (mm): 95
Diameter (in): 3 ³ / ₄
Length (mm): 106
Length (in): 4^{3}_{16}
Width (mm): 106
Width (in): 4 ³ / ₁₆
Height (mm): 150
Height (in): $5\frac{7}{8}$
Ceiling Thickness (mm): 10 / 12.5 / 15 / 25
Ceiling Thickness (in): 3/8 or 1/2 or 9/16 or 1
Min. Recessing Depth (mm): 170
$\frac{\text{Min. Recessing Depth (in): 6}^{11}}{16}$
Light Distribution: Downlight
Weight (kg): 0.688
Weight (lbs): 1.52
Fixture Finish: SSR / BKV / CWI / CRY / HAB / LAG / UFT / ITA / RUA / RUR / MIC / FTG / MYG / TWT / LOD / PUS / FRO / FUP / KIA / POP / BLS / SPG /
MEY / GOH / GUM / CHC / COM / ABZ / JAG / OBR / MOS / ROR
Fixture Material: Aluminum Die Cast
Cut-out Measurements: 120mm / 4 3/4" x 120mm / 4 3/4"
Cut-out Measurements: 120mm / 4 3/4" x 120mm / 4 3/4" Upon Request: Unique Ceiling Thickness
Upon Request: Unique Ceiling Thickness
Upon Request: Unique Ceiling Thickness ELECTRICAL
Upon Request: Unique Ceiling Thickness ELECTRICAL Lamp Type: LED (Zhaga Standard)
Upon Request: Unique Ceiling Thickness ELECTRICAL Lamp Type: LED (Zhaga Standard) Input Wattage (W): 16.5
Upon Request: Unique Ceiling Thickness ELECTRICAL Lamp Type: LED (Zhaga Standard) Input Wattage (W): 16.5 Total Output Wattage (W): 14.7
Upon Request: Unique Ceiling Thickness ELECTRICAL Lamp Type: LED (Zhaga Standard) Input Wattage (W): 16.5 Total Output Wattage (W): 14.7 Dimming: Dali Dimming
Upon Request: Unique Ceiling Thickness ELECTRICAL Lamp Type: LED (Zhaga Standard) Input Wattage (W): 16.5 Total Output Wattage (W): 14.7 Dimming: Dali Dimming Driver Included: No
Upon Request: Unique Ceiling Thickness ELECTRICAL Lamp Type: LED (Zhaga Standard) Input Wattage (W): 16.5 Total Output Wattage (W): 14.7 Dimming: Dali Dimming Driver Included: No Driver Location: Recessed Housing
Upon Request: Unique Ceiling Thickness ELECTRICAL Lamp Type: LED (Zhaga Standard) Input Wattage (W): 16.5 Total Output Wattage (W): 14.7 Dimming: Dali Dimming Driver Included: No Driver Location: Recessed Housing Driver Type: Constant Current - 120Vac
Upon Request: Unique Ceiling Thickness ELECTRICAL Lamp Type: LED (Zhaga Standard) Input Wattage (W): 16.5 Total Output Wattage (W): 14.7 Dimming: Dali Dimming Driver Included: No Driver Location: Recessed Housing Driver Type: Constant Current - 120Vac Driver Class: Class 2
Upon Request: Unique Ceiling Thickness ELECTRICAL Lamp Type: LED (Zhaga Standard) Input Wattage (W): 16.5 Total Output Wattage (W): 14.7 Dimming: Dali Dimming Driver Included: No Driver Location: Recessed Housing Driver Type: Constant Current - 120Vac Driver Class: Class 2 Housing: See Components
Upon Request: Unique Ceiling Thickness ELECTRICAL Lamp Type: LED (Zhaga Standard) Input Wattage (W): 16.5 Total Output Wattage (W): 14.7 Dimming: Dali Dimming Driver Included: No Driver Location: Recessed Housing Driver Type: Constant Current - 120Vac Driver Class: Class 2 Housing: See Components Input Voltage (V): 120
Upon Request: Unique Ceiling Thickness ELECTRICAL Lamp Type: LED (Zhaga Standard) Input Wattage (W): 16.5 Total Output Wattage (W): 14.7 Dimming: Dali Dimming Driver Included: No Driver Location: Recessed Housing Driver Type: Constant Current - 120Vac Driver Class: Class 2 Housing: See Components Input Voltage (V): 120 Constant Current (MA): 350
Upon Request: Unique Ceiling Thickness ELECTRICAL Lamp Type: LED (Zhaga Standard) Input Wattage (W): 16.5 Total Output Wattage (W): 14.7 Dimming: Dali Dimming Driver Included: No Driver Location: Recessed Housing Driver Type: Constant Current - 120Vac Driver Class: Class 2 Housing: See Components Input Voltage (V): 120 Constant Current (MA): 350 LED
Upon Request: Unique Ceiling Thickness ELECTRICAL Lamp Type: LED (Zhaga Standard) Input Wattage (W): 16.5 Total Output Wattage (W): 14.7 Dimming: Dali Dimming Driver Included: No Driver Location: Recessed Housing Driver Type: Constant Current - 120Vac Driver Class: Class 2 Housing: See Components Input Voltage (V): 120 Constant Current (MA): 350 LED Number of LEDs: 1
Upon Request: Unique Ceiling Thickness ELECTRICAL Lamp Type: LED (Zhaga Standard) Input Wattage (W): 16.5 Total Output Wattage (W): 14.7 Dimming: Dali Dimming Driver Included: No Driver Location: Recessed Housing Driver Type: Constant Current - 120Vac Driver Class: Class 2 Housing: See Components Input Voltage (V): 120 Constant Current (MA): 350 LED Number of LEDs: 1 Color Temperature (°K): Warm Dim
Upon Request: Unique Ceiling Thickness ELECTRICAL Lamp Type: LED (Zhaga Standard) Input Wattage (W): 16.5 Total Output Wattage (W): 14.7 Dimming: Dali Dimming Driver Included: No Driver Location: Recessed Housing Driver Type: Constant Current - 120Vac Driver Class: Class 2 Housing: See Components Input Voltage (V): 120 Constant Current (MA): 350 LED Number of LEDs: 1

Lamp Life (hrs): 50000

Upon Request: RGB-W Tunable White Special Color Temperature Special LED

OPTICAL

Reflector°: 20 / 40 / 60

Upon Request: Special Beam Angles

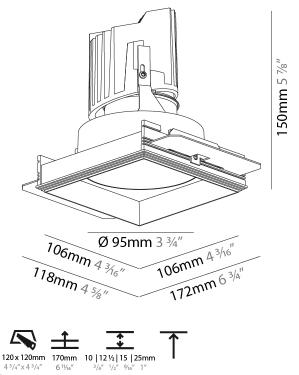
BATINGS AND. CERTIFICATIONS 382, F 416-247-9319, www.zaneen.com

Contified By: Control of the existing Model #. For assistance on 'custom' specifications, contact zteam@zaneen.com.

Д

PROJECT			
TYPE			
SPECIFIER			
QUANTITY			
DATE			





Page 3/14

BIONIQ SQUARE DEEP TRIMLESS

A35532-

PROJECT

PROJECT		
ТҮРЕ		
SPECIFIER		
QUANTITY		
DATE		



А

Available for International specifications by adding 'INT' at the end of the existing Model #. For assistance on 'custom' specifications, contact zteam@zaneen.com. In a constant effort to supply the best product, we reserve the right to change specifications or materials without notice. The most recent specification sheets are found at zaneen.com Page 4/14

BIONIQ SQUARE DEEP COMFORT TRIMLESS

A35533-

base number	Finishes (Diamond)	Finishes (Triangle)	Ceiling Thickness	Reflector Options	

1.To build a product code in our configurator select the specify button on the base model # product page

2. To build a manual product code on this datasheet choose from the options listed below in blue font and add the suffix to the base model #

GENERAL

Series: Bioniq
Subseries: Bioniq Square Deep Comfort
Brand: Prolicht
Division: Architectural
Mounting Type: Trimless
Mounting Location: Ceiling
Subcategory: Downlight
PHYSICAL
Shape: Square
Length (mm): 106
Length (in): $4\frac{3}{16}$
Width (mm): 106
Width (in): 4 ³ / ₁₆
Height (mm): 150
Height (in): 5 ⁷ / ₈
Ceiling Thickness (mm): 10 / 12.5 / 15 / 25
Ceiling Thickness (in): 3/8 or 1/2 or 9/16 or 1
Min. Recessing Depth (mm): 170
Min. Recessing Depth (in): 6 ¹¹ / ₁₆
Light Distribution: Downlight
Weight (kg): 0.769
Weight (lbs): 1.69
Fixture Finish: SSR / BKV / CWI / CRY / HAB / LAG / UFT / ITA / RUA / RUI
MIC / FTG / MYG / TWT / LOD / PUS / FRO / FUP / KIA / POP / BLS / SPG /
MEY / GOH / GUM / CHC / COM / ABZ / JAG / OBR / MOS / ROR
Fixture Material: Aluminum Die Cast
Cut-out Measurements: 120mm / 4 3/4" x 120mm / 4 3/4" Upon Request: Unique Ceiling Thickness
ELECTRICAL
Lamp Type: LED (Zhaga Standard)
Input Wattage (W): 16.5
Total Output Wattage (W): 14.7
Dimming: Dali Dimming
Driver Included: No
Driver Location: Recessed Housing
Driver Type: Constant Current - 120Vac
Driver Class: Class 2
Housing: See Components
Input Voltage (V): 120
Constant Current (MA): 350
LED
Number of LEDs: 1
Max. Delivered Lumen (lm): 770
Nominal Lumen (lm): 1140
CRI: >90 CRI
Lamp Life (hrs): 50000
Upon Request: RGB-W Tunable White Special Color Temperature Special LED

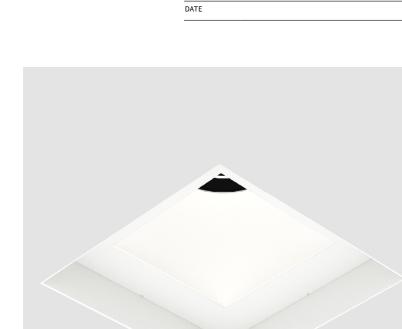
OPTICAL

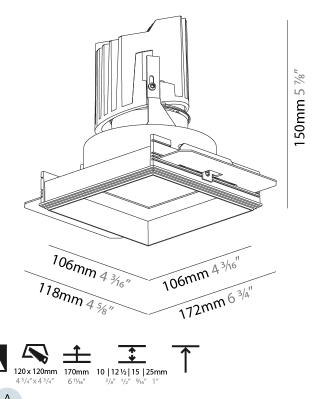
Reflector°: 20 / 40 / 60

Upon Request: Special Beam Angles

RATINGS AND CERTIFICATIONS

Certified By: Certified for North American Standards





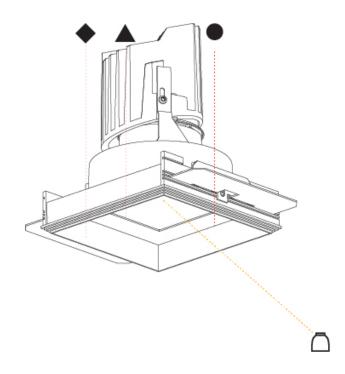
PROJECT TYPE SPECIFIER QUANTITY

Page 5/14

BIONIQ SQUARE DEEP COMFORT TRIMLESS

A35533-

PROJECT



Zaneen Group Inc. © 2024, T 1800-388-3382, F 416-247-9319, www.zaneen.com

_

BIONIQ ROUND DEEP RECESSED

A35544-

base number	Finishes	Reflector
	(Diamond)	Options

1. To build a product code in our configurator select the specify button on the base model # product page

2. To build a manual product code on this datasheet choose from the options listed below in blue font and add the suffix to the base model #

GENERAL

Series: Bioniq
Subseries: Bionig Round Deep
Brand: Prolicht
Division: Architectural
Mounting Type: Recessed
Mounting Location: Ceiling
Subcategory: Downlight
PHYSICAL
Shape: Round
Diameter (mm): 107
Diameter (in): $4\frac{3}{16}$
Height (mm): 130
Height (in): 5 ¹ / ₈
Ceiling Thickness (mm): 10 / 12.5 / 15
Ceiling Thickness (in): 3/8 or 1/2 or 9/16
Min. Recessing Depth (mm): 150
Min. Recessing Depth (in): 5 ⁷ / ₈
Light Distribution: Downlight
Weight (kg): 0.506
Weight (lbs): 1.12
Fixture Finish: SSR / BKV / CWI / CRY / HAB / LAG / UFT / ITA / RUA / RUR
MIC / FTG / MYG / TWT / LOD / PUS / FRO / FUP / KIA / POP / BLS / SPG /
MEY / GOH / GUM / CHC / COM / ABZ / JAG / OBR / MOS / ROR
Fixture Material: Aluminum Die Cast
Cut-out Measurements: 98mm / 3 7/8"
ELECTRICAL
Lamp Type: LED (Zhaga Standard)
Total Output Wattage (W): 15
Dimming: Dali Dimming
Driver Included: No
Driver Location: Recessed Housing
Driver Type: Constant Current - 120Vac
Housing: See components
Input Voltage (V): 120
Constant Current (MA): 350
IED

LED

Number of LEDs: 1	
Color Temperature (°K): Warm Dim	
Max. Delivered Lumen (lm): 760	
Nominal Lumen (lm): 1140	
CRI: >90 CRI	

OPTICAL

Reflector°: 20 / 40 / 60

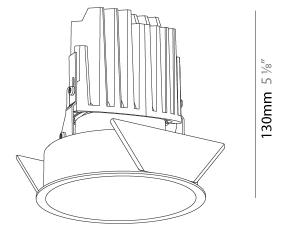
RATINGS AND CERTIFICATIONS

Certified By: Certified for North American Standards IP rating: IP20



PROJECT			
TYPE			
SPECIFIER			
QUANTITY			
DATE			





Ø 95mm 3 3/4"

Ø 107mm 4 3/16"



Zaneen Group Inc. © 2024, T 1800-388-3382, F 416-247-9319, www.zaneen.com

Available for International specifications by adding 'INT' at the end of the existing Model #. For assistance on 'custom' specifications, contact zteam@zaneen.com.

In a constant effort to supply the best product, we reserve the right to change specifications or materials without notice. The most recent specification sheets are found at zaneen.com

BIONIQ ROUND DEEP RECESSED

A35544-

ŀ	ROJECI
T	YPE
5	PECIFIER
¢	UANTITY
0	ATE
-	



Zaneen Group Inc. © 2024, T 1800-388-3382, F 416-247-9319, www.zaneen.com

Available for International specifications by adding 'INT' at the end of the existing Model #. For assistance on 'custom' specifications, contact zteam@zaneen.com.

In a constant effort to supply the best product, we reserve the right to change specifications or materials without notice. The most recent specification sheets are found at zaneen.com

BIONIQ SQUARE DEEP RECESSED

A35552-

base number	Finishes	Finishes	Reflector
	(Diamond)	(Triangle)	Options

1. To build a product code in our configurator select the specify button on the base model # product page

2. To build a manual product code on this datasheet choose from the options listed below in blue font and add the suffix to the base model #

GENERAL

Series: Bioniq
Subseries: Bioniq Square Deep
Brand: Prolicht
Division: Architectural
Mounting Type: Recessed
Mounting Location: Ceiling
Subcategory: Downlight
PHYSICAL
Shape: Square
Length (mm): 119
Length (in): $4^{11}/_{16}$
Width (mm): 119
Width (in): 4 ¹¹ / ₁₆
Depth (mm): 150
Depth (in): 5 ⁷ / ₈
Ceiling Thickness (mm): 10 / 12.5 / 15
Ceiling Thickness (in): 3/8 or 1/2 or 9/16
Min. Recessing Depth (mm): 170
Min. Recessing Depth (in): 6 ¹¹ / ₁₆
Light Distribution: Downlight
Weight (kg): 0.592
Weight (lbs): 1.31
Fixture Finish: SSR / BKV / CWI / CRY / HAB / LAG / UFT / ITA / RUA / RUR /
MIC / FTG / MYG / TWT / LOD / PUS / FRO / FUP / KIA / POP / BLS / SPG /
MEY / GOH / GUM / CHC / COM / ABZ / JAG / OBR / MOS / ROR
Fixture Material: Aluminum Die Cast
Cut-out Measurements: 114mm / 4 1/2" x 114mm / 4 1/2"

ELECTRICAL

Lamp Type: LED (Zhaga Standard)
Total Output Wattage (W): 15
Dimming: Dali Dimming
Driver Included: No
Driver Location: Recessed Housing
Driver Type: Constant Current 120Vac
Housing: See components
Input Voltage (V): 120
Constant Current (MA): 350
LED

LED

Number of LEDs: 1 Color Temperature (°K): Warm Dim	
Max. Delivered Lumen (lm): 760	
Nominal Lumen (lm): 1140	
CRI: >90 CRI	
Lamp Life (hrs): 50000	

OPTICAL

Reflector°: 20 / 40 / 60

RATINGS AND CERTIFICATIONS

Certified By: Certified for North American Standards

IP rating: IP20

Zaneen Group Inc. © 2024, T 1800-388-3382, F 416-247-9319, www.zaneen.com

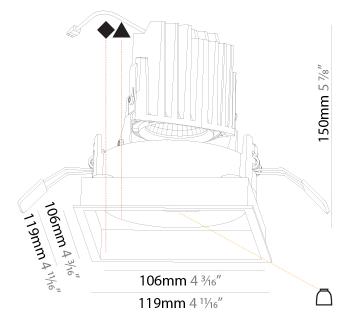
Available for International specifications by adding 'INT' at the end of the existing Model #. For assistance on 'custom' specifications, contact zteam@zaneen.com.

In a constant effort to supply the best product, we reserve the right to change specifications or materials without notice. The most recent specification sheets are found at zaneen.com

PRO IECT

PROJECT			
ТҮРЕ			
SPECIFIER			
QUANTITY			
DATE			







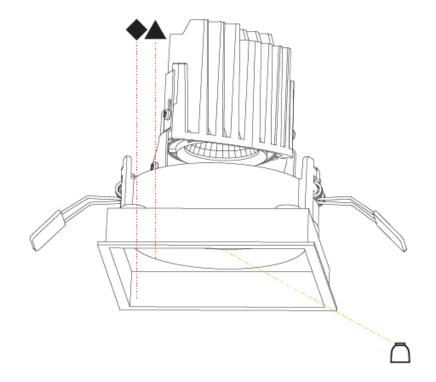
Page 9/14

BIONIQ SQUARE DEEP RECESSED

A35552-

PROJECT

PROJECT
ТҮРЕ
SPECIFIER
QUANTITY
DATE



Zaneen Group Inc. © 2024, T 1800-388-3382, F 416-247-9319, www.zaneen.com

BIONIQ SQUARE DEEP COMFORT RECESSED

A35553-

Reflector base number Finishes Finishes Finishes (Diamond) (Triangle) (Circle) Options

1. To build a product code in our configurator select the specify button on the base model # product page

2. To build a manual product code on this datasheet choose from the options listed below in blue font and add the suffix to the base model #

GENERAL

Series: Bioniq
Subseries: Bioniq Square Deep Comfort
Brand: Prolicht
Division: Architectural
Mounting Type: Recessed
Mounting Location: Ceiling
Subcategory: Downlight
PHYSICAL
Shape: Square
Length (mm): 119
Length (in): 4 ¹¹ / ₁₆
Width (mm): 119
Width (in): 4 ¹¹ / ₁₆
Depth (mm): 150
Depth (in): 5 $\frac{7}{8}$
Ceiling Thickness (mm): 10 / 12.5 / 15
Ceiling Thickness (in): 3/8 or 1/2 or 9/16
Min. Recessing Depth (mm): 170
Min. Recessing Depth (in): 6 ¹¹ / ₁₆
Light Distribution: Downlight
Weight (kg): 0.656
Weight (lbs): 1.45
Fixture Finish: SSR / BKV / CWI / CRY / HAB / LAG / UFT / ITA / RUA / RUR /
MIC / FTG / MYG / TWT / LOD / PUS / FRO / FUP / KIA / POP / BLS / SPG /
MEY / GOH / GUM / CHC / COM / ABZ / JAG / OBR / MOS / ROR
Fixture Material: Aluminum Die Cast

Cut-out Measurements: 114mm / 4 1/2" x 114mm / 4 1/2"

ELECTRICAL

Lamp Type: LED (Zhaga Standard)					
Total Output Wattage (W): 15					
Dimming: Dali Dimming					
Driver Included: No					
Driver Location: Recessed Housing					
Driver Type: Constant Current - 120Vac					
Housing: See components					
Input Voltage (V): 120					
Constant Current (MA): 350					
LED					

Number of LEDs: 1

Color Temperature (°K): Warm Dim	
Max. Delivered Lumen (lm): 760	
Nominal Lumen (lm): 1140	
CRI: >90 CRI	
Lamp Life (hrs): 50000	

OPTICAL

Reflector°: 20 / 40 / 60

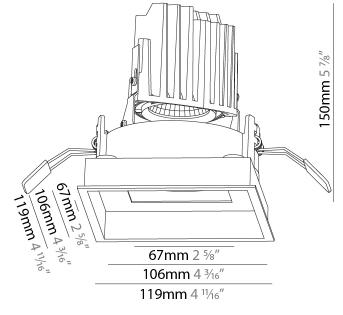
RATINGS AND CERTIFICATIONS

Certified By: Certified for North American Standards	
IP rating: IP20	

Zaneen Group Inc. © 2024, T 1800-388-3382, F 416-247-9319, www.zaneen.com

PROJECT			
ТҮРЕ			
SPECIFIER			
QUANTITY			
DATE			







Available for International specifications by adding 'INT' at the end of the existing Model #. For assistance on 'custom' specifications, contact zteam@zaneen.com.

In a constant effort to supply the best product, we reserve the right to change specifications or materials without notice. The most recent specification sheets are found at zaneen.com

BIONIQ SQUARE DEEP COMFORT RECESSED

A35553-

PROJECT
ТҮРЕ
SPECIFIER
QUANTITY
DATE



Available for International specifications by adding 'INT' at the end of the existing Model #. For assistance on 'custom' specifications, contact zteam@zaneen.com. In a constant effort to supply the best product, we reserve the right to change specifications or materials without notice. The most recent specification sheets are found at zaneen.com Page 12/14



BIONIQ COLOR FINISH CHART

Fixture Finish

PRO IFCT

PROJECT			
ТҮРЕ			
SPECIFIER			
QUANTITY			
DATE			

Sparkling Silver - 01 (SSR)	Black Velvet - 02 (BKV)	Crystal White - 03 (CWI)	Creamy - 04 (CRY)	Hampton Bay - 05 (HAB)	Lagoon - 06 (LAG)
Urban Forest - 07 (UFT)	In the Army - 08 (ITA)	Rusty Angel - 09 (RUA)	Rusty Rush - 10 (RUR)	Milk and Chocolate - 11 (MIC)	Fade to Gray - 12 (FTG)
Mysterious Gray - 13 (MYG)	Twilight - 14 (TWT)	Lost Dream - 15 (LOD)	Purple Sky - 16 (PUS)	Fresh Oh - 17 (FRO)	Funky P 18 (FUP)
Kissing Aphrodite - 19 (KIA)	Poseidon's Paradise - 20 (POP)	Blue Sky - 21 (BLS)	Spring Green - 22 (SPG)	Mellow Yellow - 23 (MEY)	Golden Heart - 24 (GOH)
Gun Metal - 25 (GUM)	Champagne Cream - 26 (CHC)	Copper Mine - 27 (COM)	Ancient Bronze - 28 (ABZ)	Jazz Gold - 29 (JAG)	Olive Breeze - 30 (OBR)
Moonlight Silver - 31 (MOS)	Rosewood Red - 32 (ROR)				

Digital: Not all screens are calibrated the same, and therefore, colors will appear differently betwee **Physical:** When texture is involved, there will be variations in color, character and tone within a pro

and between product families.

Gun Metal: No Gun Metal finish is alike. It combines a mixture of transparent and black color particles and success a highly individual effect and no luminaire being identical.

In a constant effort to supply the best product, we reserve the right to change specifications or materials without notice. The most recent specification sheets are found at zaneen.com

Page 13/14

BIONIQ

LEGEND

PROJECT

TYPE

SPECIFIER QUANTITY

DATE

Special LED (upon request) RGB, RGBW, tunable, gold+, meat+, art+, fashion+ 1 floor-mounted Y pivotable 1 wall and ceiling: recessed and surface mounted 0 rotating warm dim / natural dimming LED Œ illuminate tilted Î ceiling-mounted and wall-mounted rechargeable battery powered Ø Ţ wall-mounted color of suspension cable fixture with natural vivid LED (upon request) -> ¥ omni-directional light distribution 1 CRI length of suspension cable color rendering index Ä direct light distribution Δ reflector degree selection °K color temperature s s direct/indirect light distribution LM) super spot lumen (luminous flux) Ť Y LM indirect light distribution lens efficacy (lumens per watt) asymmetric light distribution R UGR Unified Glare Rating (UGR) range from 5-40 lens pack 0 ÷ marine grade (AISI 316 stainless steel) Ă aura light distribution shine ring R round wall or ceiling cut-out lacksquareintegrated shine ring with diffuser 1 walk on 5 square wall or ceiling cut-out Ö free individual colors 01-29 . drive on individual colors: 00 (free of charge), 01-25 (extra d the supplied jig specifies the cutout dimensions Ċ DSC Dark Sky Compliance charge) Americans with Disabilities Act (less than 4" off the wall located between 27"-84" from floor) (++) M minimum distance (meters) lamp - object luminaire part to be colored (F1) Ġ Î lamp protected against explosion recessed depth luminaire part to be colored (F2) blown glass using traditional methods by master 1 ceiling thickness in mm luminaire part to be colored (F3) A glass blower ceiling thickness selection luminaire part to be colored (F4) 1) acoustic material t

	dimmable DP (phase), DV (0-10V), DD (dali), DS (step-dim)		luminaire part to be colored (F5)		protection class I, protection insulation
¢	included or excluded LED driver/transformer/ control gear		color of 3-circuit adaptor		protection class II, protection insulation
-	· · · · · · · · · · · · · · · · · · ·	\odot	indirect diffuser	۲	ETL Certified to UL and CSA Standards
シ	sensor	0	direct diffuser	(h) us	UL Certified to UL and CSA Standards
	remote control	\mathfrak{S}	ball-proof (upon request)	(CSA Certified to UL and CSA Standards
2	available upon request	0	accessory	\mathbf{Z}	Certified for North American Standards

IP RATING

IP20	protected against ingress of solid bodies greater than 12.5mm (finger)
IP33	protected against ingress of solid bodies greater than 2.5mm protected against sprays of water up to 60 degrees from the vertical (rain)
IP40	protected against ingress of solid bodies greater than 1mm (wire) no protection against the ingress of moisture
IP43	protected against ingress of solid bodies greater than 1mm (wire) protected against sprays of water up to 60 degrees from the vertical (rain)
IP44	protected against ingress of solid bodies greater than 1mm (wire) protected against water splashed from all directions
IP54	protected against limited ingress of dust (wet rooms/covered outdoor areas) protected against water splashed from all directions
IP65	protected against ingress of dust protected against jets of water
1966	protected against ingress of dust protected against powerful jets of water or heavy seas
IP67	protected against ingress of dust protected against immersion of water between 15cm - 1m for 30 minutes
IP68	protected against ingress of dust protected against immersion of water under pressure for long periods

IK RATING

КО1	protected against 0.14 joules impact (equivalent to 0.25kg mass dropped from 56mm above the surface)
IK02	protected against 0.2 joules impact (equivalent to 0.25kg mass dropped from 80mm above the surface)
КОЗ	protected against 0.35 joules impact (equivalent to 0.25kg mass dropped from 140mm above the surface)
КО4	protected against 0.5 joules impact (equivalent to 0.25kg mass dropped from 200mm above the surface)
КО5	protected against 0.7 joules impact (equivalent to 0.25kg mass dropped from 280mm above the surface)
1606	protected against 1 joules impact (equivalent to 0.25kg mass dropped from 400mm above the surface)
IK07	protected against 2 joules impact (equivalent to 0.5kg mass dropped from 400mm above the surface)
КОВ	protected against 5 joules impact (equivalent to 1.7kg mass dropped from 300mm above the surface)
1609	protected against 10 joules impact (equivalent to 5.0kg mass dropped from 200mm above the surface)
IK10	protected against 20 joules impact (equivalent to 5.0kg mass dropped from 400mm above the surface)